# University of Wisconsin-La Crosse

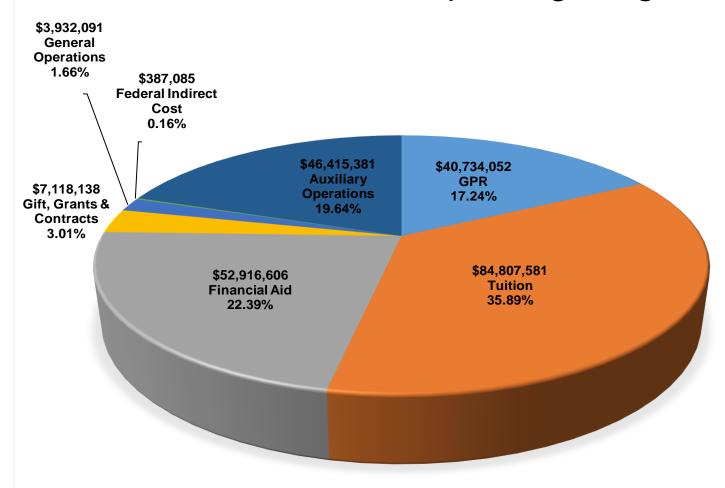




Budget Planning & Review Fiscal Year 2020-21



# **UWL Operating Budget FY21**





## State Fund Appropriations

Fund	Description
102	General Purpose Revenue (GPR)
104/132/189	Extended Learning & SBDC
128	Auxiliaries & Segregated Fees
131	Academic Fees - Tuition
136	General Operations
150	Federal Indirect Cost Reimbursement
233	Gifts



# All Funds Budget by Division & College

Division	Unclassified	University Staff	S&E & Capital	FB & Other	Pct.	Total
Chancellor	425,367	4,000	60,900	-	0.21%	490,267
Academie Affaire						
Academic Affairs						
Provost	6,868,883	1,722,369	4,187,161	55,804,822	29.02%	68,583,235
SOE	3,636,159	345,215	1,452,022	684,143	2.59%	6,117,539
СВА	7,118,030	265,979	334,937	579,002	3.51%	8,297,948
CASSH	13,200,521	637,579	1,016,822	1,520,720	6.93%	16,375,642
CSH	17,891,762	795,741	2,108,691	2,066,529	9.67%	22,862,723
<b>Total Academic Affairs</b>	48,715,355	3,766,883	9,099,633	60,655,216	51.73%	122,237,087
Admin. & Finance	5,693,014	7,258,873	13,810,842	(3,820,816)	9.71%	22,941,913
<b>Student Affairs</b>	6,332,693	3,242,304	19,789,054	12,866,574	17.87%	42,230,625
University Adv.	1,764,371	137,379	140,087	245,555	0.97%	2,287,392
<b>Diversity &amp; Inclusion</b>	1,525,251	135,296	120,732	160,437	0.82%	1,941,716
University-Wide	1,401,015	(116,910)	6,717,631	36,180,198	18.70%	44,181,934
Total	65,857,066	14,427,825	49,738,879	106,287,164	100.00%	236,310,934



# GPR State Budget Reduction History (M)

Biennium	UW System Reduction	UWL Base Reduction	UWL 1x Reduction	UWL Total Reduction	UWL FTE Reduction	UWL Biennial Reduction	Student to Faculty Ratio
2001-03	55	1.40	.60	2.00	13	3.40	22:1
2003-05	100	1.70	.80	2.50	27	4.20	22:1
2005-07	90	1.80	-	1.80	30	3.60	24:1
2007-09	25	-	.60	.60	-	.60	23:1
2009-11	155	3.10	3.86	6.96	6	9.50	21:1
2011-13	125	5.20	2.71	7.91	2	13.10	20:1
2013-15	62	2.48	-	2.48	-	4.96	19:1
2015-17	125	6.85	-	6.85	81	13.70	18:1
Total	737	22.53	8.57	31.10	159	53.06	

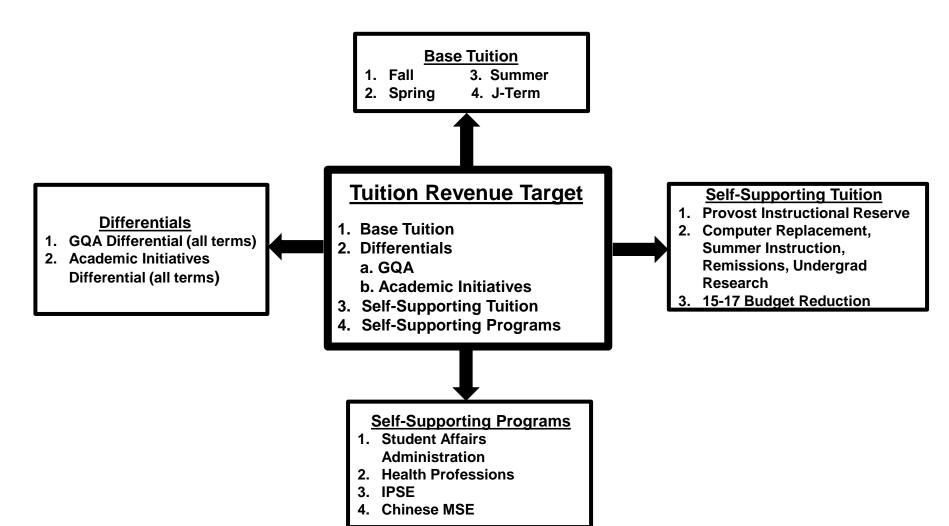


## New Resource Allocation History

Biennium	Amount (M)	Description
2003 & 2013	1.36	Academic Initiatives
2008-15	14.70	Growth Quality & Access
2017-19	1.30	15-17 Lapse Return
2017-19	1.00	Utility & Fringe Benefits
2017-19	1.20	Outcomes Based Funding
2019-21	.96	Outcomes Based Funding
Total	20.52	



## **UWL Tuition Revenue Target**





# **UWL Tuition Budget Summary**

Budget Detail for Tuition Revenue Target	Amount
FY21 Tuition Revenue Target	81,377,834
Obligations:	
UW System Tuition Pool Obligation	53,630,844
Growth, Quality & Access	14,700,327
Academic Initiatives	1,374,416
Self-Supporting Tuition	7,814,027
Self-Supporting Programs	3,858,220
Total FY21 Tuition Budget	81,377,834



# **GQA Program Summary**

Description	Amount
GQA Differential Tuition Per	1,146
Full-Time Student	
GQA Tuition Revenue Budget	14,700,327
GQA Expenditure Budget	
Salaries	9,790,052
Fringe Benefits (Estimated)	4,145,976
Supplies & Expense	764,299
Total Expenses	14,700,327
Faculty Positions	134.50
Staff Positions	29.76
Total GQA Positions	164.26



# **GQA Program History**

- Differential Tuition vs. State GPR Funding
- Growth & Access Proposal 2006-07
  - \$1,320/Yr.
  - 25% Financial Aid
  - Rejected by UWS, BOR & Legislature
- Growth, Quality & Access Proposal 2007-08
  - \$1,000/Yr.
  - 2 Year Phase-In
  - 75 Faculty & 20 Staff



# **GQA Program History (Con't.)**

- Fall 2007
  - Student Vote: 1,560 → Yes (65.7%)
  - Shared Governance Support
  - Regent Approval
  - Legislative Support



# **GQA Funding Model**

- Self-Supporting Program
- 2 Revenue Streams
  - Differential Tuition \$10.5M (\$1,000 to \$1,146)
  - Enrollment Growth \$4.2M (1,000 students)
- Position Allocation
  - 85% for Faculty/IAS Positions
  - 15% for Staff Positions



# **GQA Program Implementation**

Fiscal Year	Instr. Positions	Staff Positions	Total	GQA FTE	Student to Faculty Ratio
2009	49.50	3.96	53.46	53.46	23:1
2010	24.00	7.92	31.92	85.38	21:1
2011	22.75	13.42	36.17	121.55	21:1
2012	17.00	5.12	22.12	143.67	20:1
2013	37.88	1.33	39.21	182.88	20:1
2014	9.90	2.16	12.06	194.94	19:1
2015	8.62	4.25	12.87	207.81	19:1
2016	(16.50)	(4.00)	(20.50)	187.31	18:1
2017	(10.65)	(2.00)	(12.65)	174.66	18:1
2018	(1.00)	0.02	(0.98)	173.68	18:1
2019	-	-	-	173.68	18:1
2020	(7.00)	(2.42)	(9.42)	164.26	19:1
Total	134.50	29.76	164.26	164.26	



#### **Academic Initiatives**

Program Area	Program	FY2020-21 Budget	FY2020-21 FTE
Advising	Learning Center	156,168	-
Advising	ACCESS Center	51,617	0.83
Advising	Academic Advising Center	270,601	2.98
Advising	School of Education	69,901	1.00
Diversity	Campus Climate	222,713	3.00
Diversity	Pride Center	26,303	0.30
Diversity	Admissions-Diversity Recruiter	80,014	1.00
Diversity	Violence Prevention	19,226	.50
Internationalization	International Ed. & Engagement	168,017	-
Research	Library	153,198	-
Research	Undergraduate Research	112,658	0.60
Research	Graduate Research	44,000	_
Total		1,374,416	10.21

Note: Academic Initiatives differential tuition amounts to \$139.92 for the academic year.



## State Pay Plan History

Fiscal Year	State Pay Plan	CUPA
2009-10	0.00%	0.0%
2010-11	0.00%	1.1%
2011-12	-6% to -12%	2.0%
2012-13	0.00%	2.2%
2013-14	1.00%	2.3%
2014-15	1.00%	2.3%
2015-16	-2% to -4%	2.4%
2016-17	0.00%	2.6%
2017-18	2.00%	3.0%
2018-19	2.00%	3.0%
2019-20	2.00%	3.0%
2020-21	2.00%	2.5%



## **UWL Self-Funded Compensation**

- Base Adjustments: FY12-19: \$6.48M
- Lump Sum: FY12-20: \$6.15M
- Post Tenure Lump Sum (Est. FY18): \$70K Annual

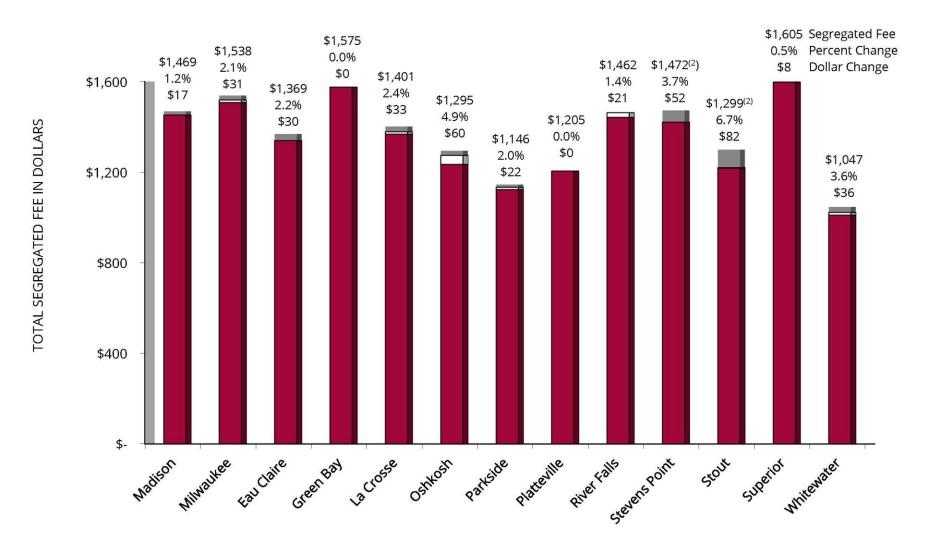


## Cost of Attendance Summary

ltem	FY21 Rate	FY12-21 Increase
Tuition	\$6,298	0.6%
GQA Differential	\$1,146	0.6%
Academic Initiatives Differential	\$140	0.7%
Segregated Fees	\$1,401	4.6%
Textbook Rental	\$174	-0.9%
Room	\$4,029	1.7%
Board	\$2,608	0.7%

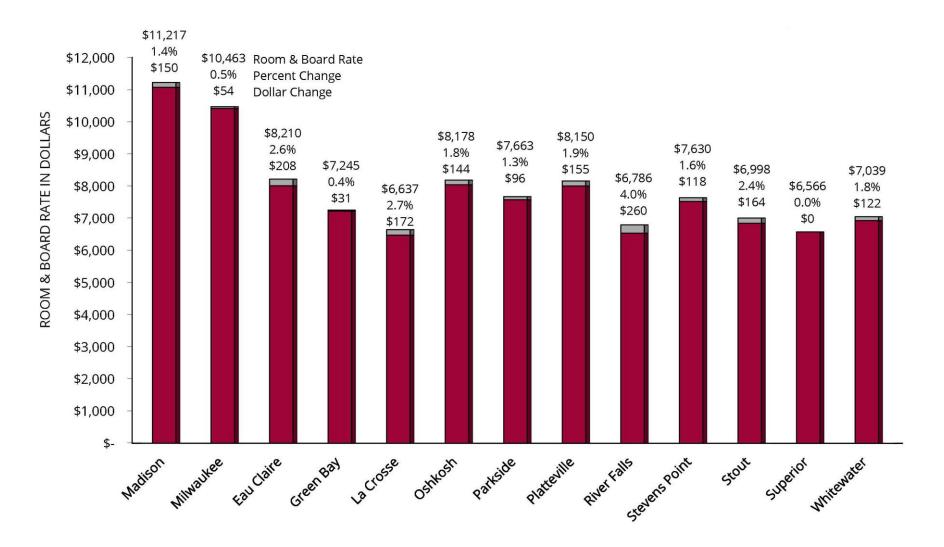


### UW System Segregated Fee Schedule FY20-21





## UW System Room & Board Rates FY20-21





# **UW System Textbook Rental Rates**

Institution	2019-20	2020-21	Change	% Change
Eau Claire	140.00	140.00	0.00	0.00%
La Crosse	174.00	174.00	-	0.00%
Platteville	225.00	250.00	25.00	11.11%
River Falls	165.00	173.00	8.00	4.85%
<b>Stevens Point</b>	150.00	130.00	-20.00	-13.33%
Stout	395.00	395.00	-	0.00%
Whitewater	165.00	169.00	4.00	2.42%



#### **UWL Financial Horizon**

## **Challenges:**

- COVID-19 Pandemic Crisis
- State Funding Priorities
- 10 Yr. Tuition Freeze
- WI Demographics
- Enrollment
- Employee Recruitment & Retention



#### **UWL Financial Horizon**

## **Opportunities:**

- Institutional Reputation
- Academic Quality
- Campus Life
- Capital Investment
- UWL Foundation Future Campaign



# Questions & Answers

